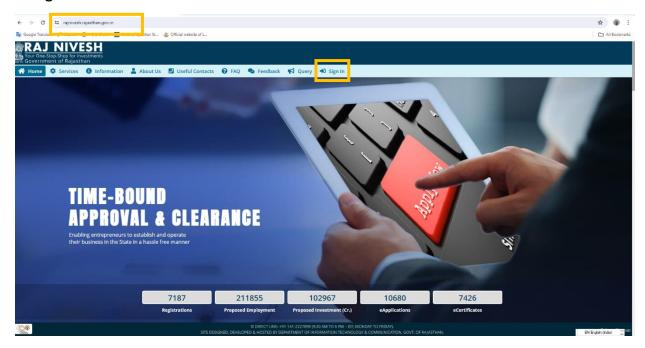
# USER MANUAL SERVICE -

Authorization under
Construction and Demolition
Waste Management
(Management and Handling)
Rules, 2016

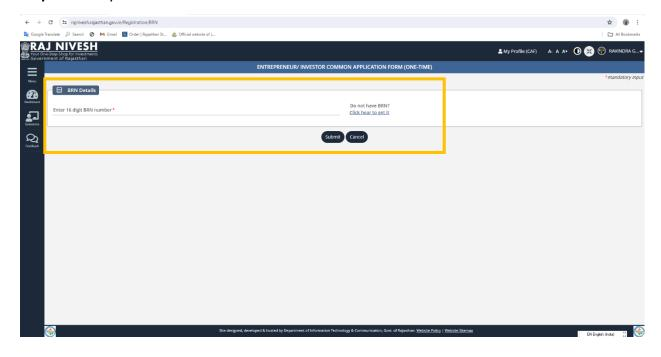
**Step 1-** Visit the "Raj Nivesh" Portal with URL- <a href="https://rajnivesh.rajasthan.gov.in/">https://rajnivesh.rajasthan.gov.in/</a> and click on sign in.



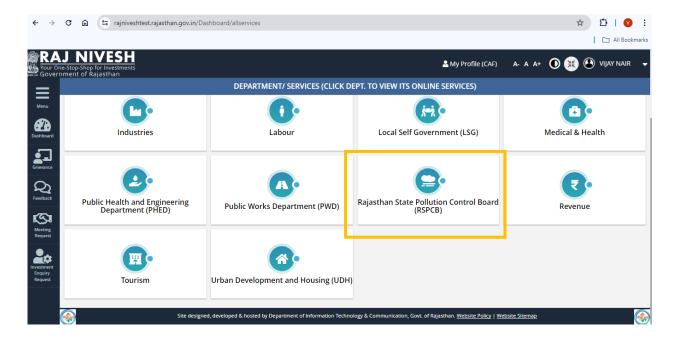
**Step 2-** Enter your credentials in SSO screen.



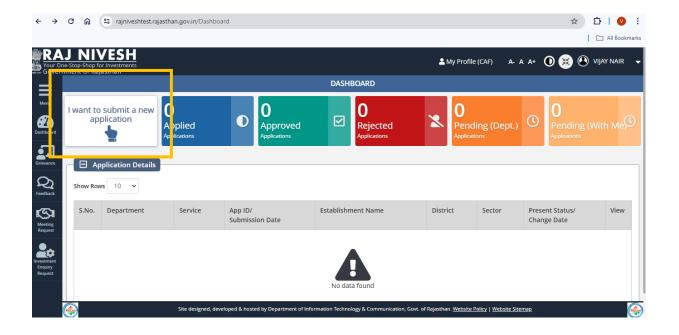
# Step 3- Enter your establishment's BRN No.



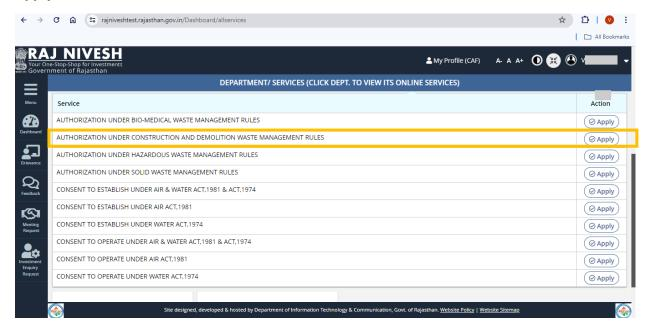
# **Step 4-** Select the **Rajasthan State Pollution Control Board** for its services.



# Step 5- Select 'I want to submit the new application'.

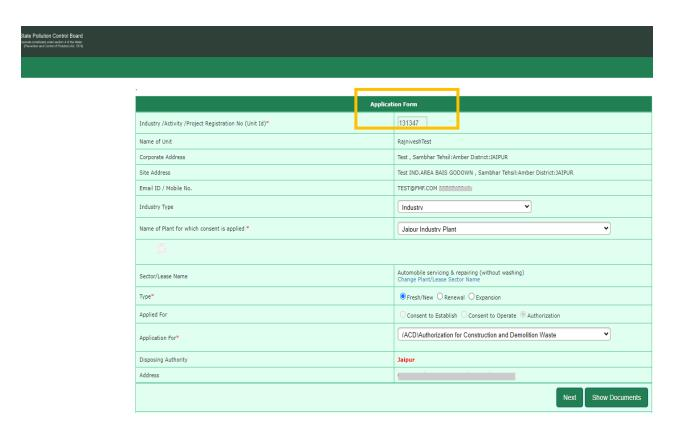


**Step 6-** Select the service name as per your requirement. Here you may select the "Authorization under Construction and Demolition Waste Management Rules" and click on Apply



**Step 7**- New application for Authorization for Construction and Demolition Waste will open on RSPCB Portal.

Select the Plant, Sector, Type of Application etc. and create the application by clicking on "Next" Tab.



# User Walk through for User Manual with required features.

### **Step 1-** Visit the RSPCB website with URL

https://environment.rajasthan.gov.in/content/environment/en/rajasthan-state-pollution-control-board.html# and click "Guidelines/Information for Industries".



Step 2- Click on "Guidelines for Waste Management/Authorization".



Step 3- Click on "Construction and Demolition Management"



**Step 4** - Click on "**Procedure for Online application of Authorization for Construction and Demolition Waste**" the procedure document will open.



# Step 5-

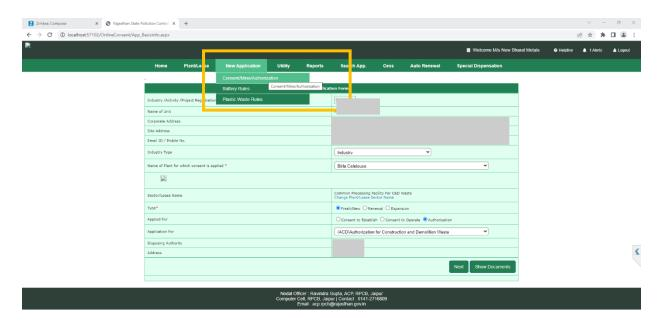
When click on "Procedure for Online application of Authorization for Construction and Demolition Waste" the procedure document will open.

This document may be directly open with following URL alsohttps://environment.rajasthan.gov.in/content/dam/environment/RPCB/WasteManagement/ConstructionandDemolition/Procedure CND Application.pdf

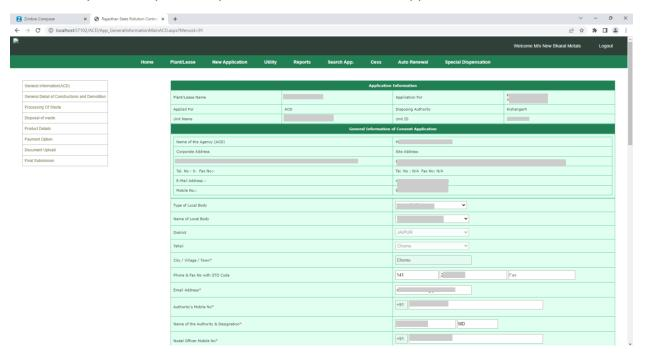


# **Step 6**- Creation of the New Application.

Select the Plant, Sector, Type of Application, Purpose of application etc. and create the application through New Application tab.



**Step 7**- Fill the General Information regarding application. Save the application by filling the General information of application. After saving this tab application will be saved on portal and this may be edit by PP at any time before submission of application.

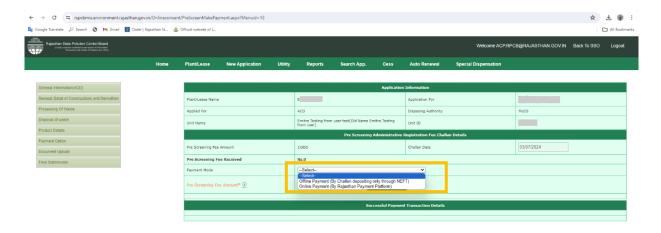


# 1. Payment of Fees.

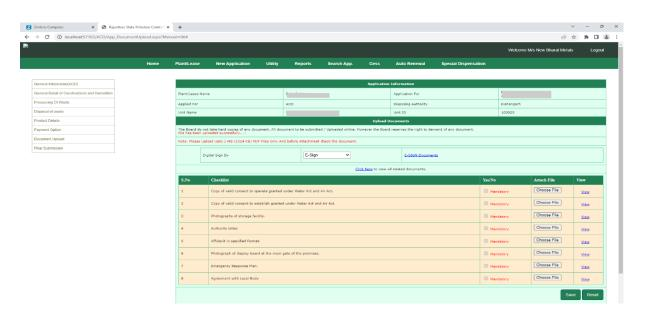
Two modes of payment are available-

a. Online payment (by Rajasthan Payment Platform). (Debit, Credit, Wallet, Net banking are acceptable in this mode)

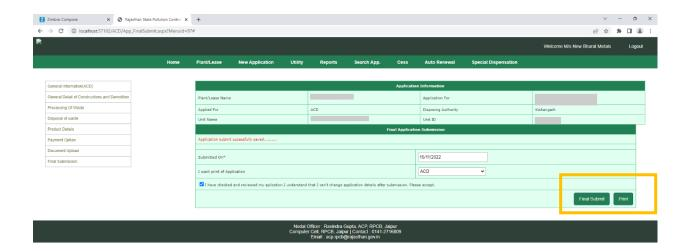
b. Offline mode (By Challan depositing only through NEFT). Create the Challan and may be paid through bank. (payment is auto adjusted against the application via dynamic account no.)



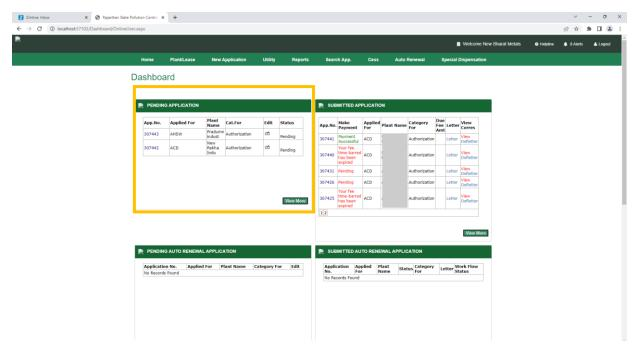
2. Screen to upload the document.



3. Submission of the application.



4. **Tracking of the Application:** On the Home screen of Project Proponent, Project Proponent can know the status of the application and can see the deficiency letter, consent/authorisation letter etc. On line. All the consent/authorisation letter are digitally signed, so no physical copy is required from the Board.

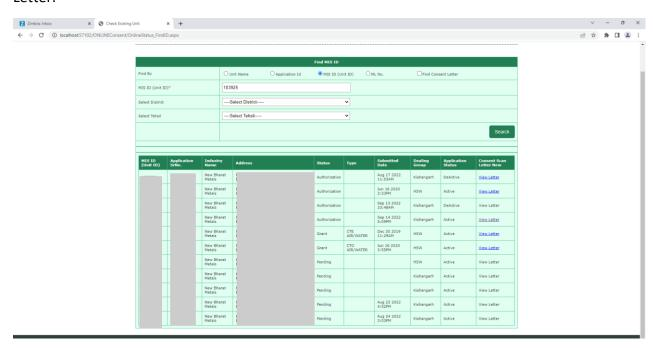


# 5. Third Party Verification

Open the RSPCB website and select the option 'Search consent/ Authorization'



Fill up the information related to Consent/ Authorization Application and click on the view Letter.



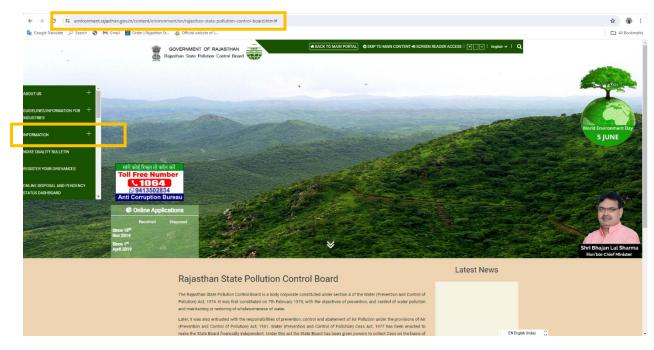
Letter will be open. Letters are digitally signed, so physical signs are not required and document will be fully authentic.



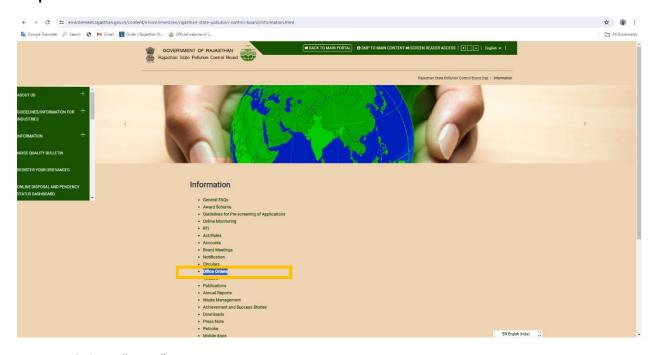
# Walk through for office order.

**Step 1-** Visit RSPCB Website and click on "Informaion" from main menu.

https://environment.rajasthan.gov.in/content/environment/en/rajasthan-state-pollution-control-board.html#



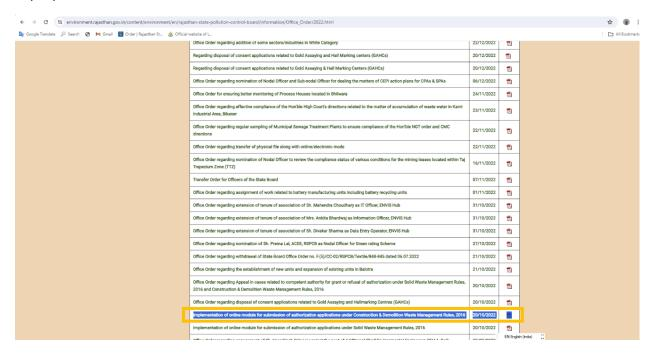
Step 2- Click on Office Orders.



Step 3- Click on "2022"



**Step 4-** Click on order <u>Implementation of online module for submission of authorization</u> <u>applications under Construction & Demolition Waste Management Rules, 2016</u> dated 20/10/2022.



**Step 5** - Office order will be open. This office order may be open with following link also. https://environment.rajasthan.gov.in/content/dam/environment/RPCB/WasteManagement/ConstructionandDemolition/C%26D%20Waste.PDF

