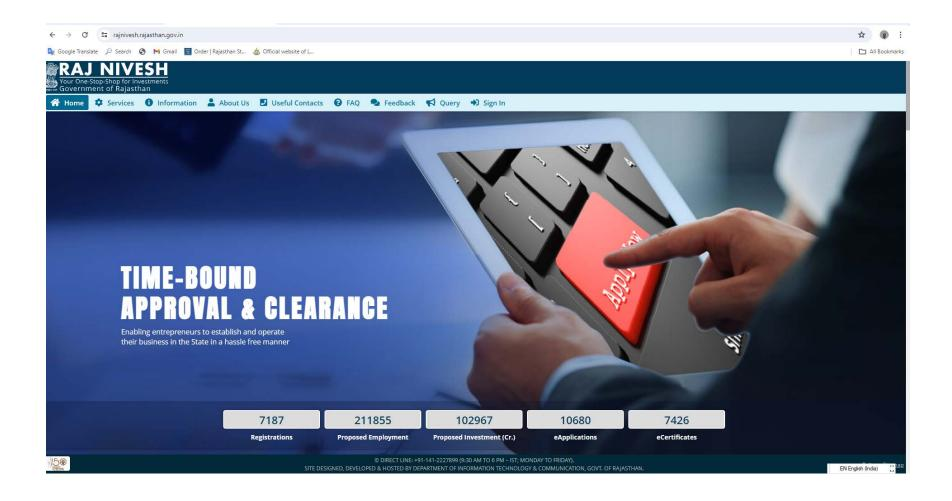
# Procedure for Online Application of Consent to Operate under Water Act, 1974 or Air Act, 1981 or both

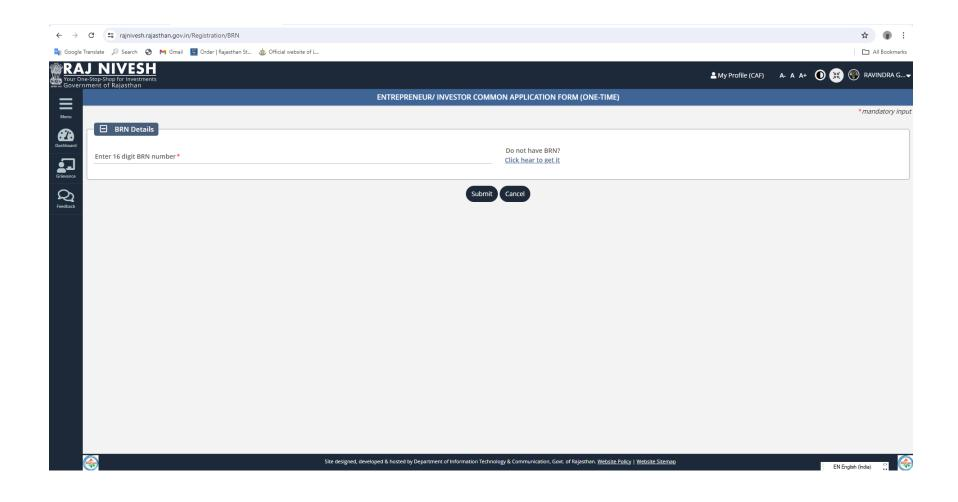
Open the "Raj Nivesh" Portal with URL- <a href="https://rajnivesh.rajasthan.gov.in/">https://rajnivesh.rajasthan.gov.in/</a> and click on sign in.



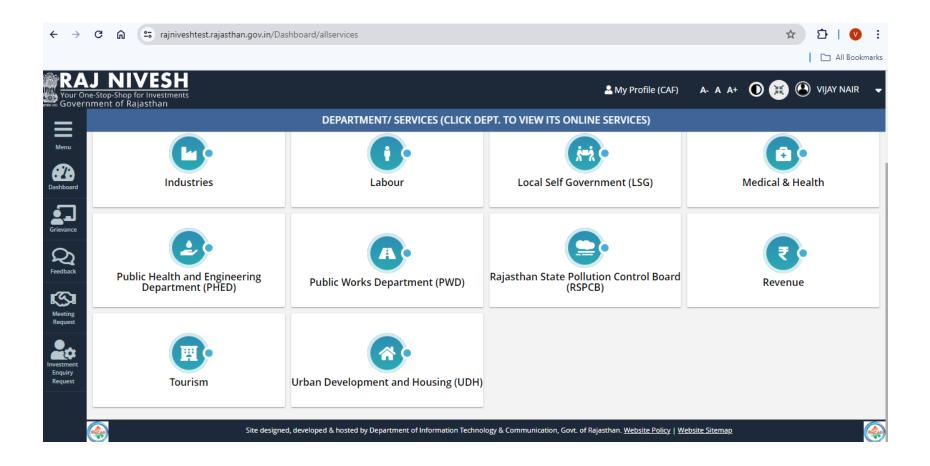
Enter your credentials in SSO screen.



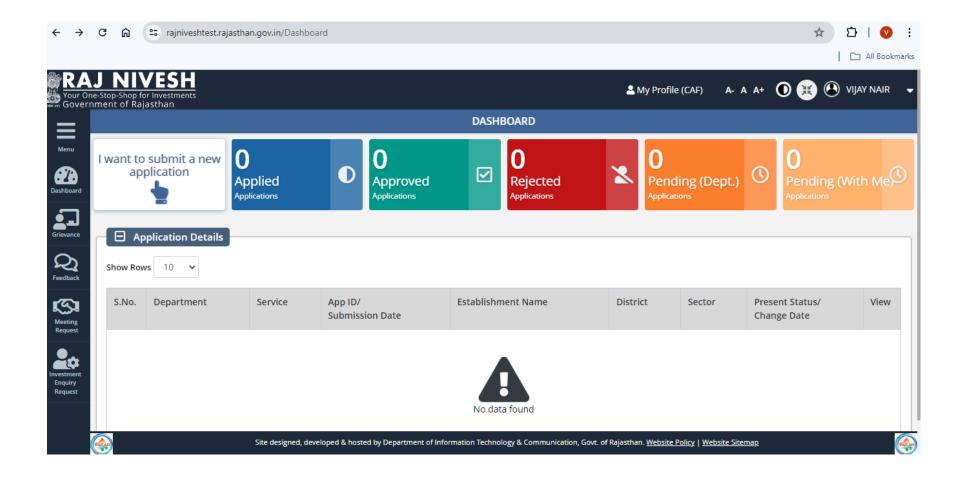
Enter your establishment's BRN No.



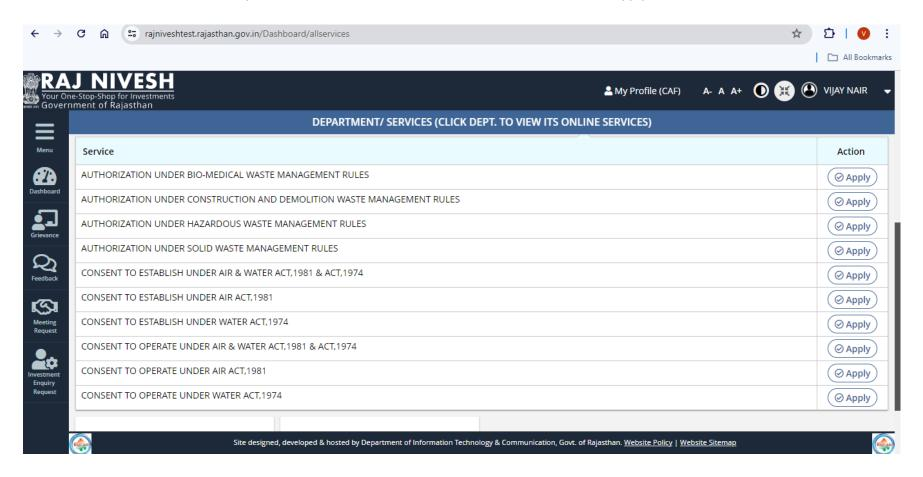
Select the Rajasthan State Pollution Control Board for its services.



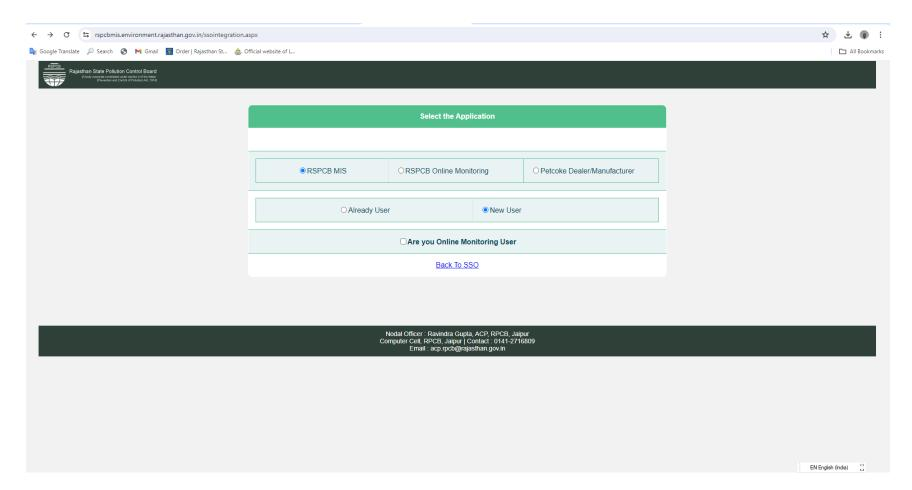
Select 'I want to submit the new application'.

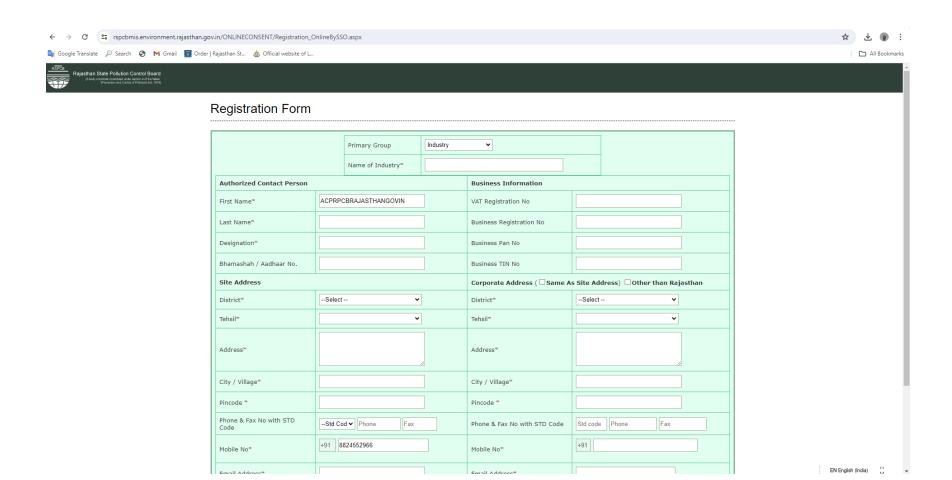


Select the service name as per your requirement. Here you may select the "Consent to Operate under Water Act, 1974" or "Consent to Operate under Air Act, 1981" and click on Apply



If SSO ID used to login in "Raj Nivesh" is not registered with Rajasthan State Pollution control Board then following screens are used to register the unit with Rajasthan State Pollution Control Board. This is one time activity and require only once in lifetime.

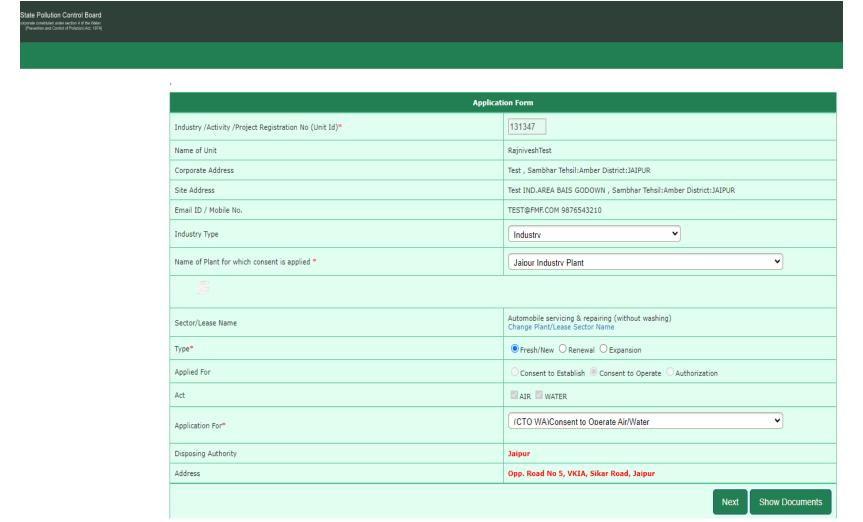




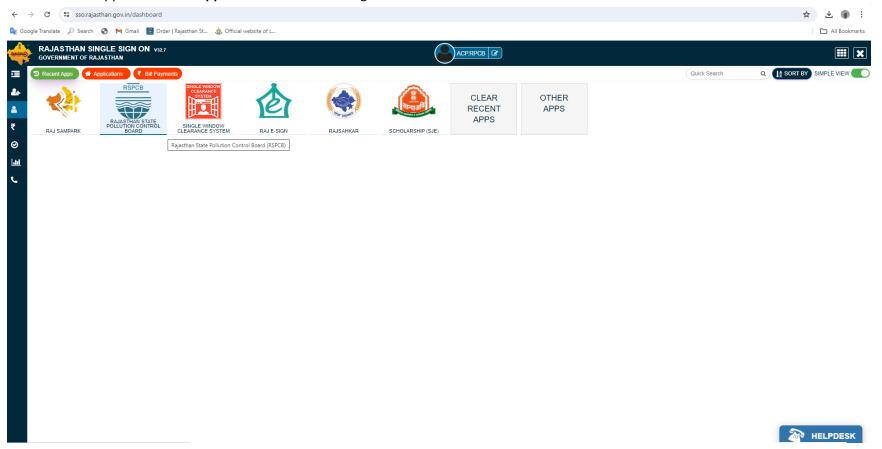
After registration of unit, user can create a new application as per the service selected on Raj Nivesh page with following screen.

(If SSO ID used to login in "Raj Nivesh" is already registered with Rajasthan State Pollution control Board then registration of unit is not required and applicant directly come on the following screen to apply)

Select the Plant, Sector, Type of Application etc. and create the application by clicking on "Next" Tab.



User may also apply for the services of RSPCB by directly login from <a href="https://sso.rajasthan.gov.in/">https://sso.rajasthan.gov.in/</a> and after selecting "Rajasthan State Pollution Control Board" app from citizen apps of the SSO as following.

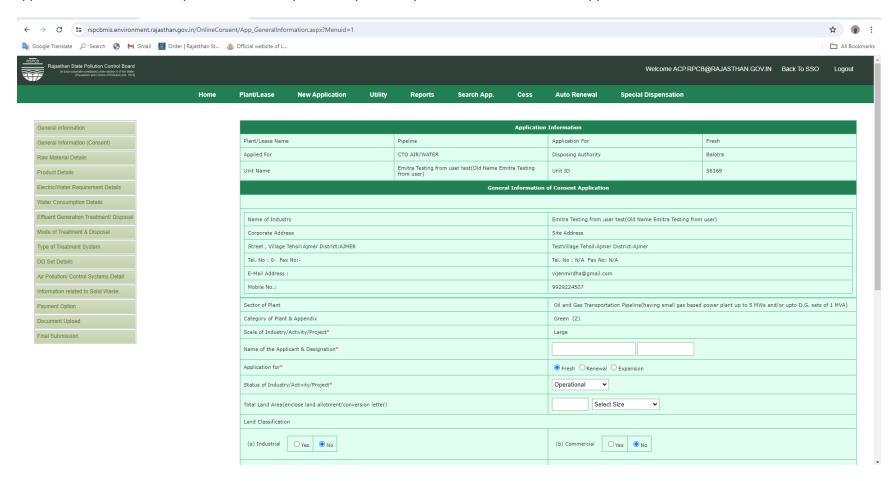


Select the Plant, Sector, Type of Application, Purpose of application etc. and create the application through Next Button.

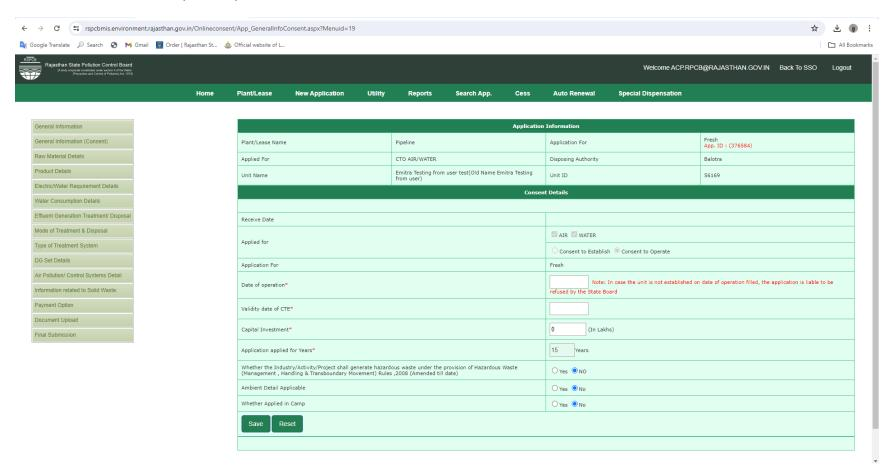
← → C 🐾 rspcbmis.environment.rajasthan.gov.in/OnlineConsent/App_Basicinfo.aspx		
🍇 Google Translate 🔎 Search 🔇 M Gmail 📓 Order   Rajasthan St 🍐 Official website of L		All Bookmarks
Rajasthan State Pollution Control Board (hint) property contribut when waters of the tribut (hint) property contribute with Control Physical No. 12P4		■ Welcome ACP.RPCB@RAJASTHAN GOV.IN ■ Add In Online Monitoring   • Helpline ♣ 5 Alerts ♣ Logout
Home Plant/Lease	New Application Utility Report	Search App. Cess Auto Renewal Special Dispensation
· · ·	Consent/Mine/Authorization	
	Battery Rules Consen	Mine/Authorization
Industry /Activity /Project Registration	n Plastic Waste Rules	56169
Name of Unit		Emitra Testing from user test(Old Name Emitra Testing from user)
Corporate Address		Street , Village Tehsil:Ajmer District:AJMER
Site Address		TestVillage Tehsil:Ajmer District:Ajmer
Email ID / Mobile No.		vijenmirdha@gmail.com 9929224507
Industry Type		Industry
Name of Plant for which consent is a	pplied *	Pioeline
Sector/Lease Name		Oil and Gas Transportation Pipeline(having small gas based power plant up to 5 MWs and/or upto D.G. sets of 1 MW3 Change Plant/Lease Sector Name
Type*		● Fresh/New ○ Renewal ○ Expansion
Applied For		○ Consent to Establish    Consent to Operate    Authorization
Act		☑ AIR ☑ WATER
Application For		(CTO WA\Consent to Operate Air/Water  ▼
Disposing Authority		Balotra
Address		Regional office,Rajasthan state pollution control Board,Jasol phanta,OppJDVVNL office,Jasol Road Balotra,District -Balotra
Next Show Documents		
Nodal Officer: Ravindra Gupta, ACP, RPCB, Jaipur Computer Cell, RPCB, Jaipur Conformatic 10141-22716809  Email: acp.rpcb@rajasthan.gov.in		

https://rspcbmis.environment.rajasthan.gov.in/OnlineConsent/App Basicinfo.aspx

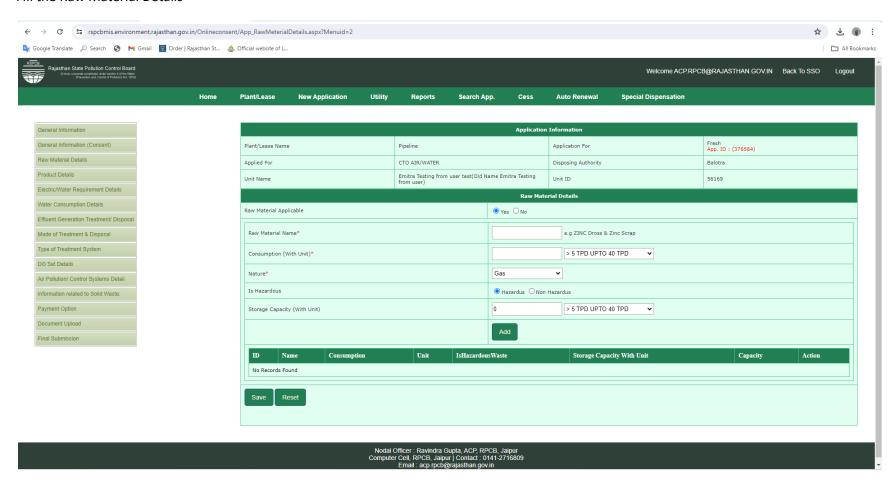
Fill the General Information regarding application. Save the application by filling the General information of application. After saving this tab application will be saved on portal and this may be edit by PP at any time before submission of application.



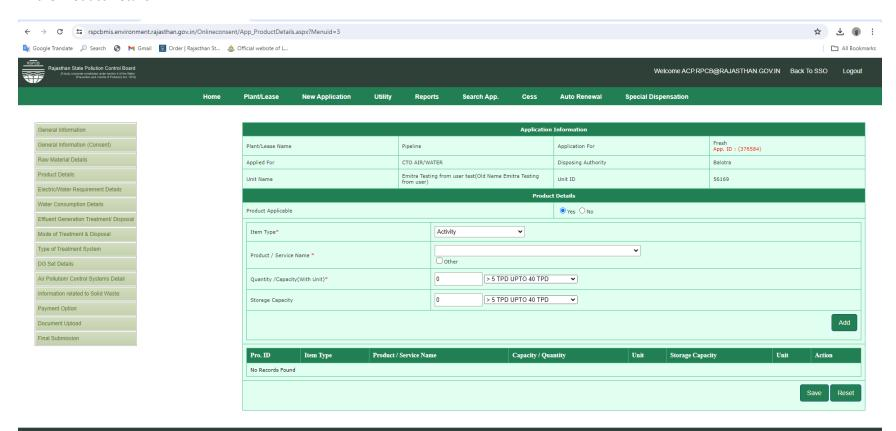
# Fill the General Information (Consent).



### Fill the Raw Material Details

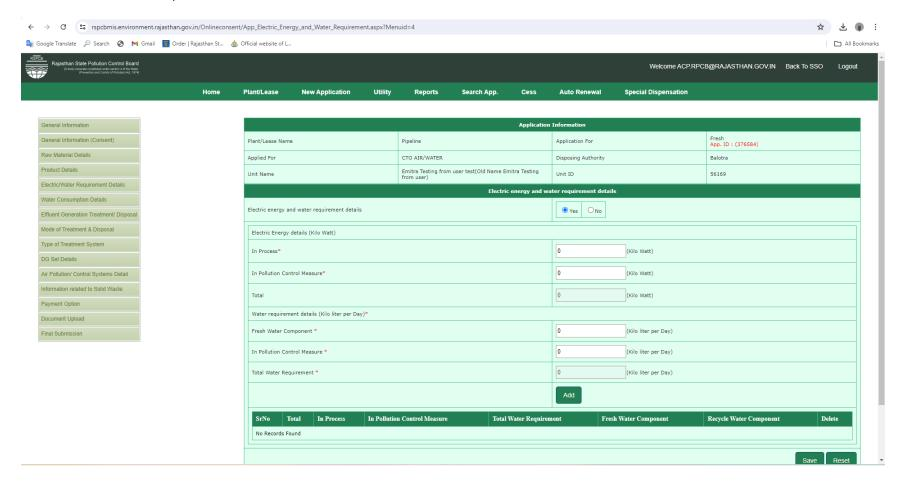


### Fill the Product Details

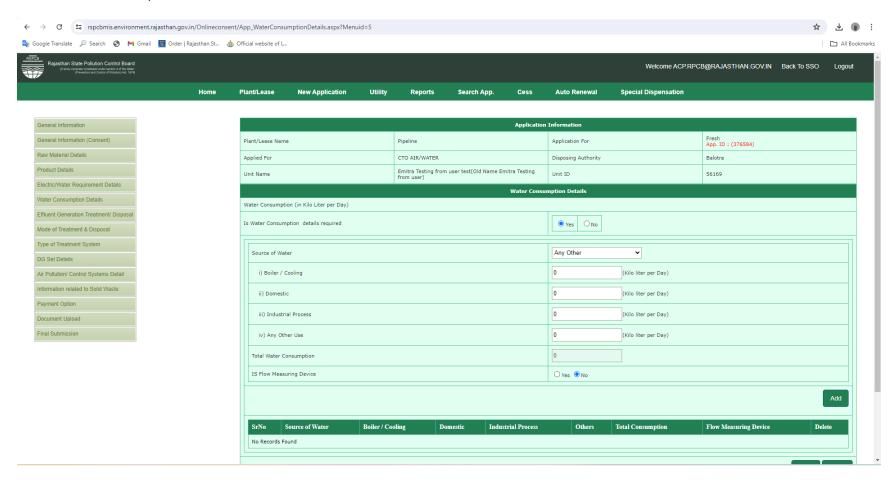


Nodal Officer: Ravindra Gupta, ACP, RPCB, Jaipur Computer Cell, RPCB, Jaipur | Contact: 0141-2716809 Email: acp.rpcb@rajasthan.gov.in

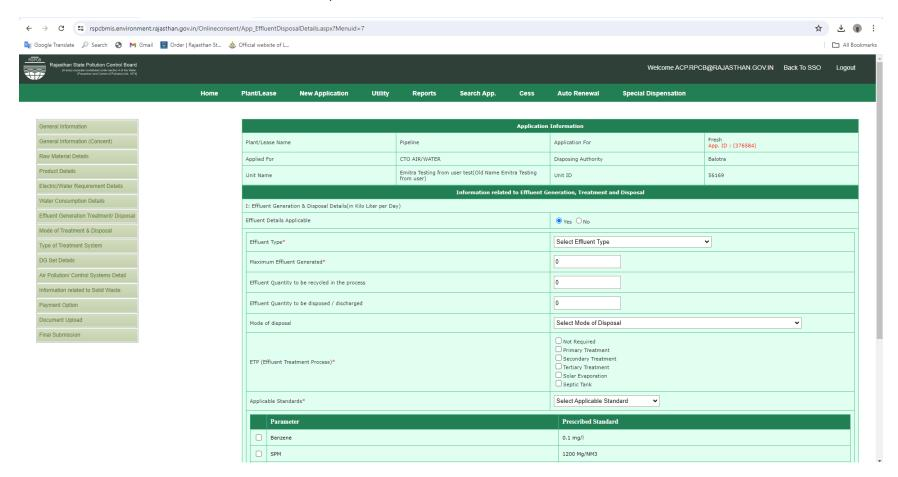
# Fill the Electric/Water Requirement Details



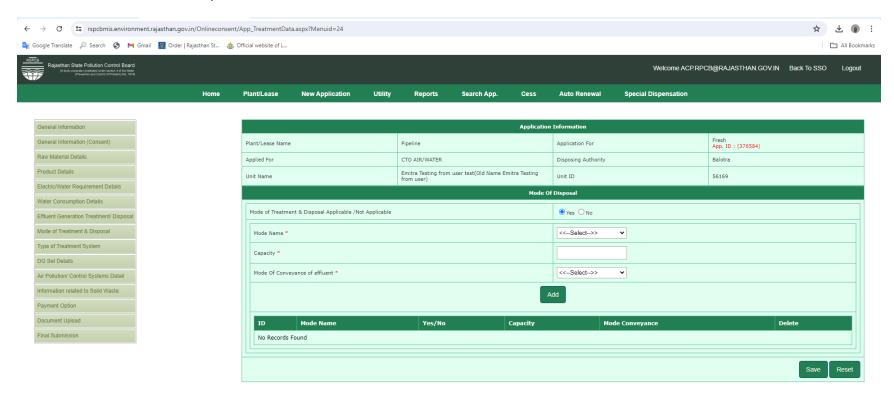
### Fill the Water Consumption Details



Fill the Effluent Generation and their Treatment/ Disposal details.

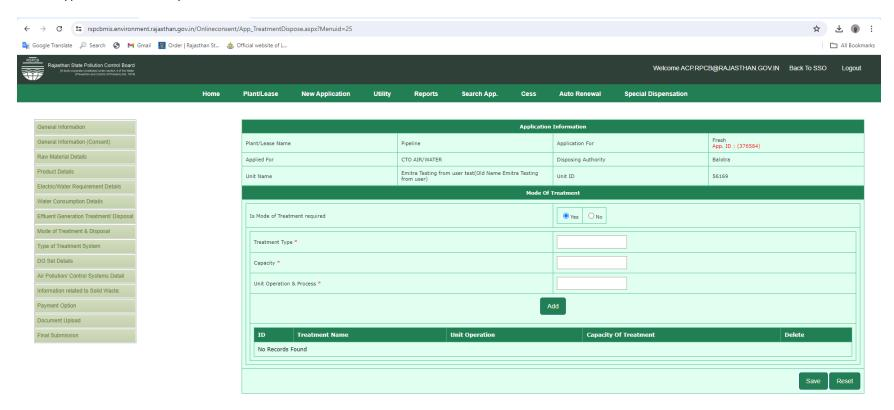


# Fill the Mode of Treatment & Disposal details



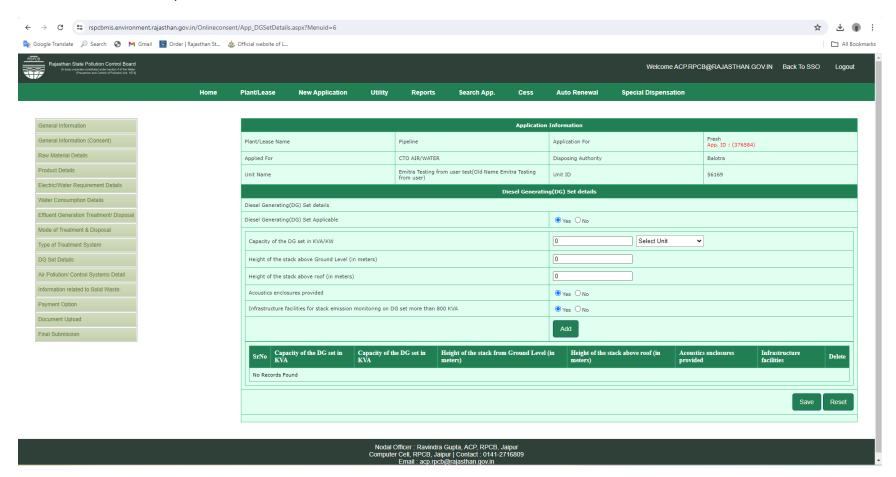
Nodal Officer: Ravindra Gupta, ACP, RPCB, Jaipur Computer Cell, RPCB, Jaipur | Contact: 0141-2716809 Email: acp.rpcb@rajasthan.gov.in

# Fill the type of Treatment System details.

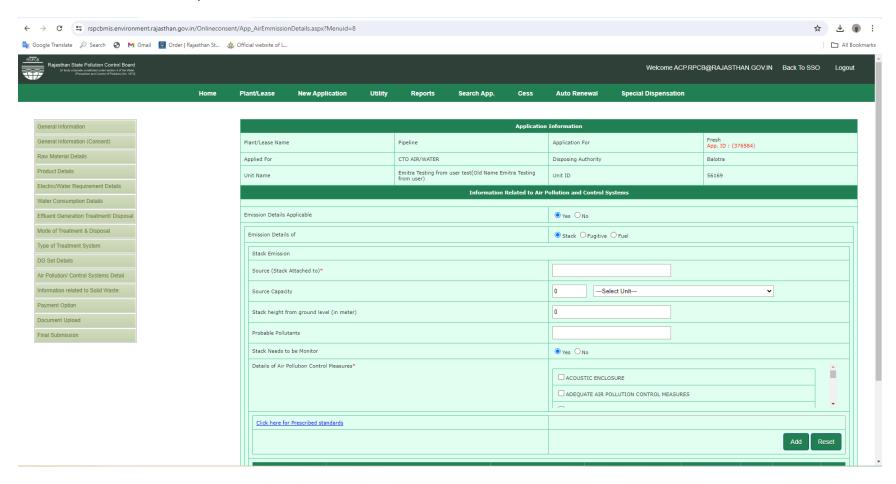


Nodal Officer : Ravindra Gupta, ACP, RPCB, Jaipur Computer Cell, RPCB, Jaipur | Contact : 0141-2716809 Email : acp.rpcb@rajasthan.gov.in

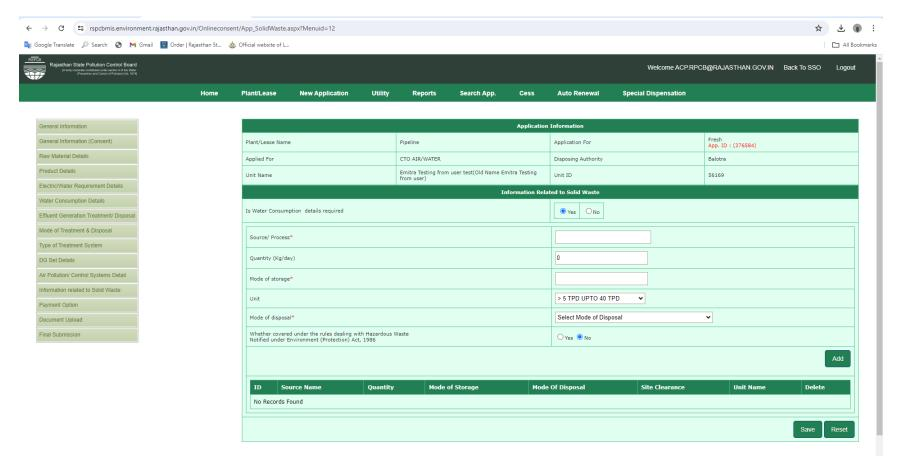
### Fill the DG Set Details if any.



# Fill the Air Pollution/ Control Systems Details

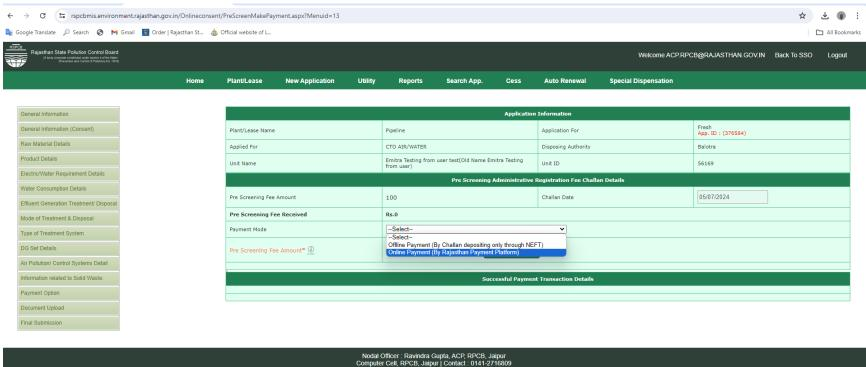


# Fill the Information related to Solid Waste if any



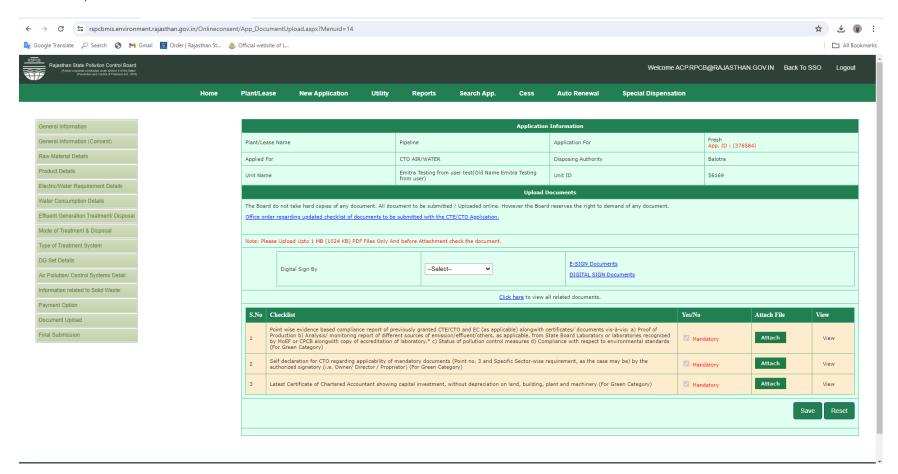
Payment of Fees. Two mode of payment are available-

- a. On line payment (by Rajasthan Payment Platform). (Debit, Credit, Wallet, Netbanking are acceptable in this mode)
- b. Offline mode (By Challan depositing only through NEFT). Create the Challan and may be paid through bank. (Payment is auto adjusted against the application via dynamic account no.)

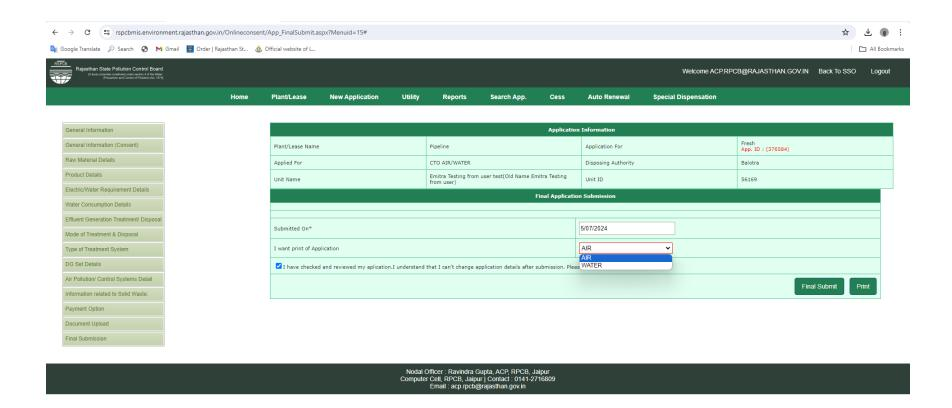


Nodal Officer: Ravindra Gupta, ACP, RPCB, Jaipur Computer Cell, RPCB, Jaipur | Contact: 0141-2716809 Email: acp.rpcb@rajasthan.gov.in

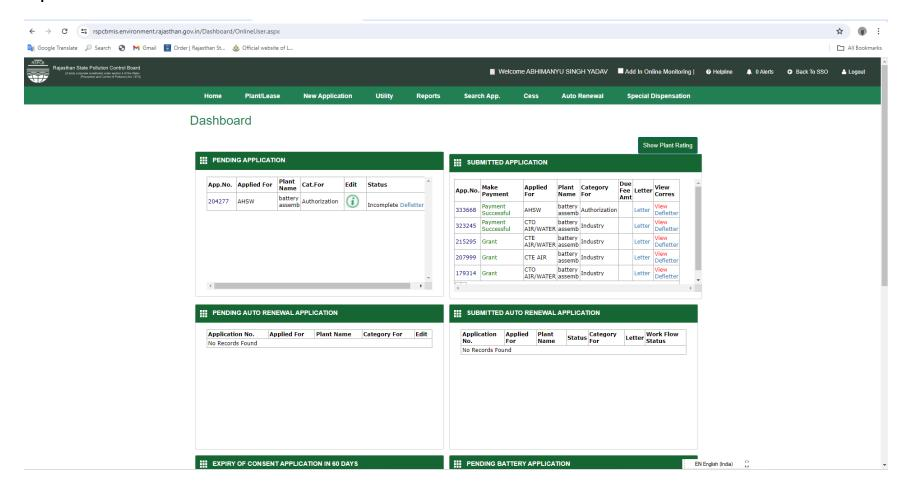
### Screen to upload the document.



Submission of the application.

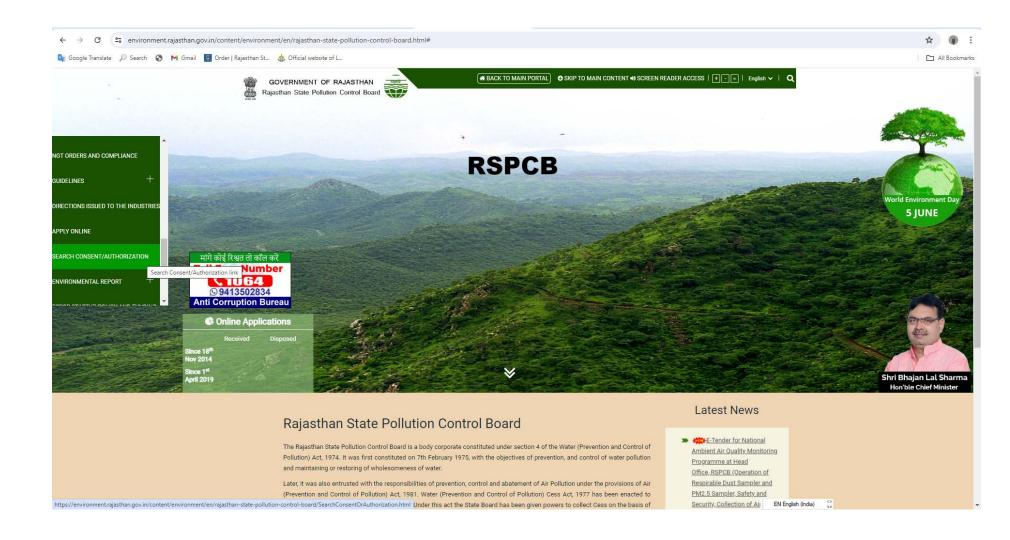


Tracking of the Application: On the Home screen of PP, PP can know the status of the application and can see the deficiency letter, consent/authorisation letter etc. On line. All the consent/authorisation letter are digitally signed, so no physical copy is required from the Board.

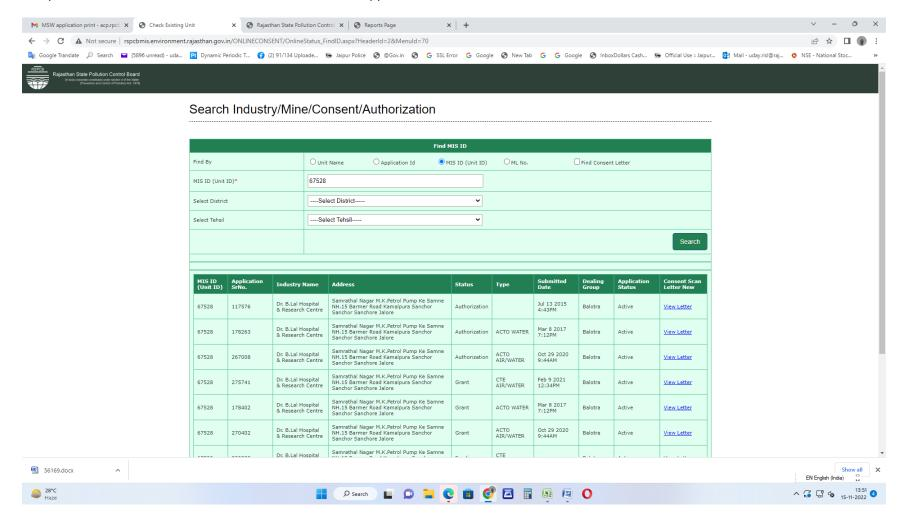


# **Third Party Verification**

Open the RSPCB website and select the option 'Search consent/ Authorization'



Fill up the information related to Consent/ Authorization Application and click on the view Letter.



Letter will be open. Letters are digitally signed, so physical signs are not required and document will be fully authentic.

