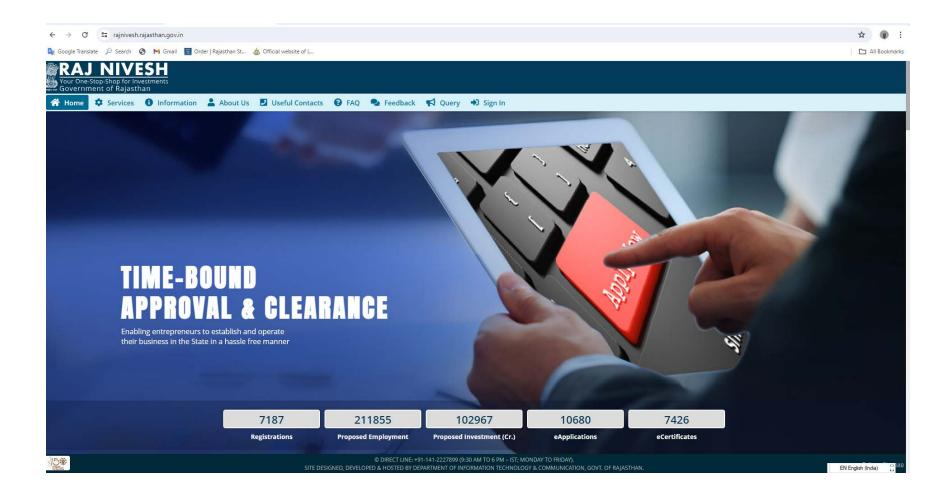
Procedure for Online application of Authorization for

Construction and Demolition Waste

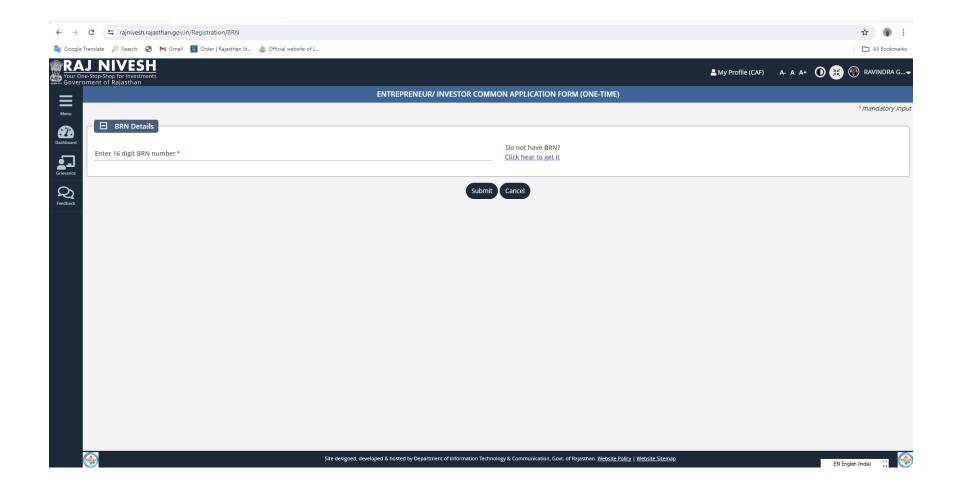
Open the "Raj Nivesh" Portal with URL- https://rajnivesh.rajasthan.gov.in/ and click on sign in.



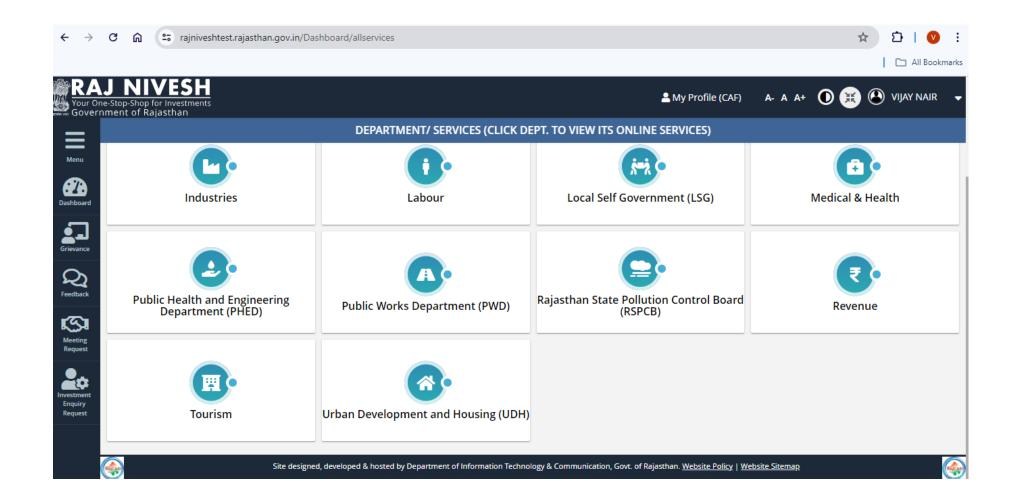
Enter your credentials in SSO screen.



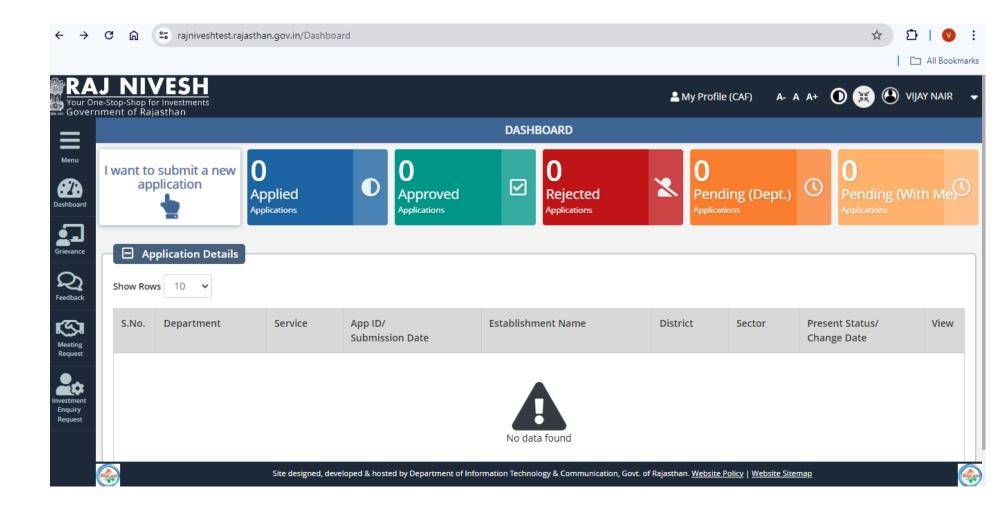
Enter your establishment's BRN No.



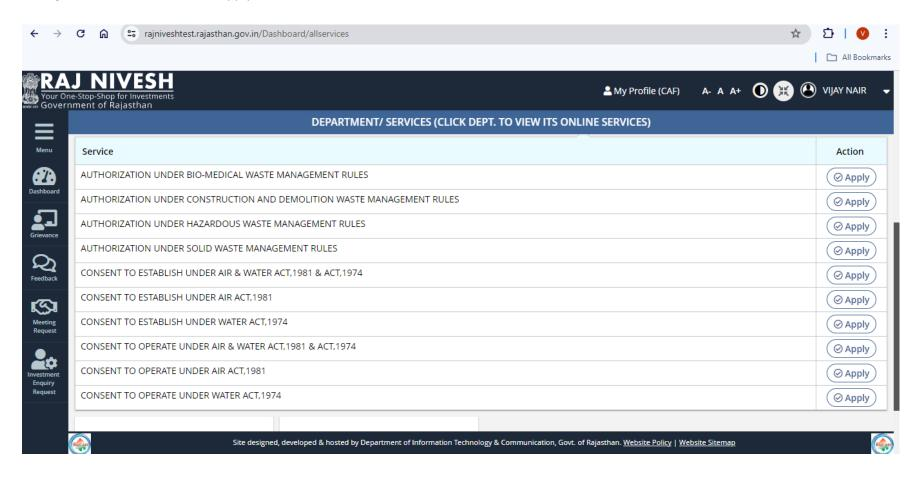
Select the Rajasthan State Pollution Control Board for its services.



Select 'I want to submit the new application'.

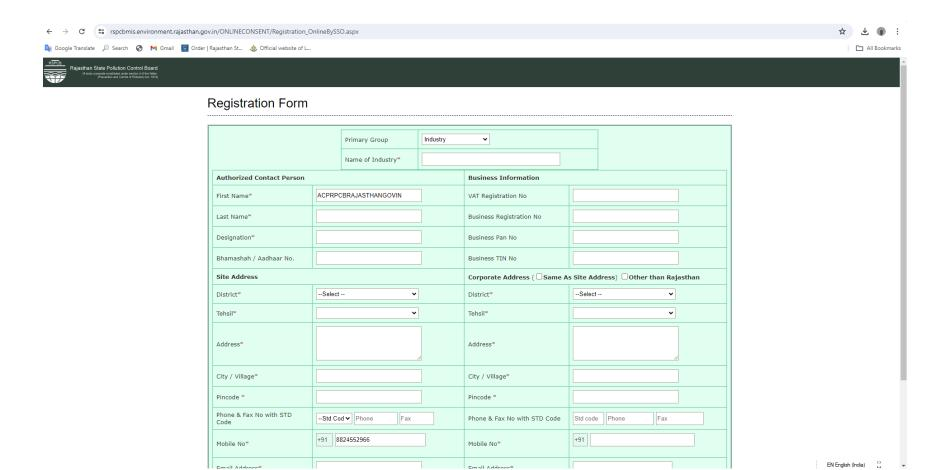


Select the service name as per your requirement. Here you may select the "Authorization under Construction and Demolition Waste Management Rules" and click on Apply



If SSO ID used to login in "Raj Nivesh" is not registered with Rajasthan State Pollution control Board then following screens are used to register the unit with Rajasthan State Pollution Control Board. This is one time activity and require only once in lifetime.

← → ♂ ²5 rspcbmis.environment.rajasthan.gov.in/ssointegration.a	spx	☆ ∓ 🐧 :
👺 Google Translate 🔎 Search 🔇 M Gmail 📳 Order Rajasthan St 💩 C	fficial website of L	All Bookmarks
Rajasthan State Pollution Control Board (**Notice of Pollution Control Board of Pollution Control Board of Pollution Control of Pollut		
	Select the Application	
	● RSPCB MIS ○ RSPCB Online Monitoring ○ Petcoke Dealer/Manufacturer	
	O Already User New User	
	☐ Are you Online Monitoring User	
	Back To SSO	
	Nodal Officer : Ravindra Gupta, ACP, RPCB, Jaipur Computer Cell, RPCB, Jaipur Contact : 0141-2716809 Email : acp.rpcb@rajasthan.gov.in	
		EN English (India)



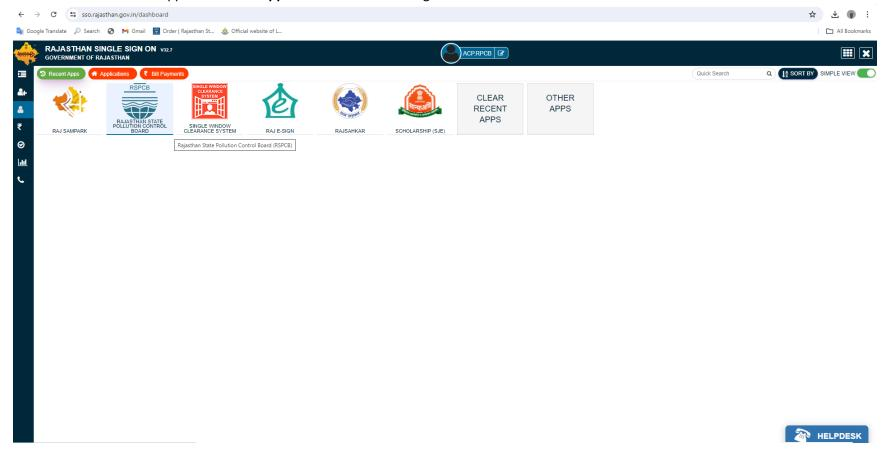
After registration of unit, user can create a new application as per the service selected on Raj Nivesh page with following screen. (If SSO ID used to login in "Raj Nivesh" is already registered with Rajasthan State Pollution control Board then registration of unit is not required and applicant directly come on the following screen to apply)

Select the Plant, Sector, Type of Application etc. and create the application by clicking on "Next" Tab.

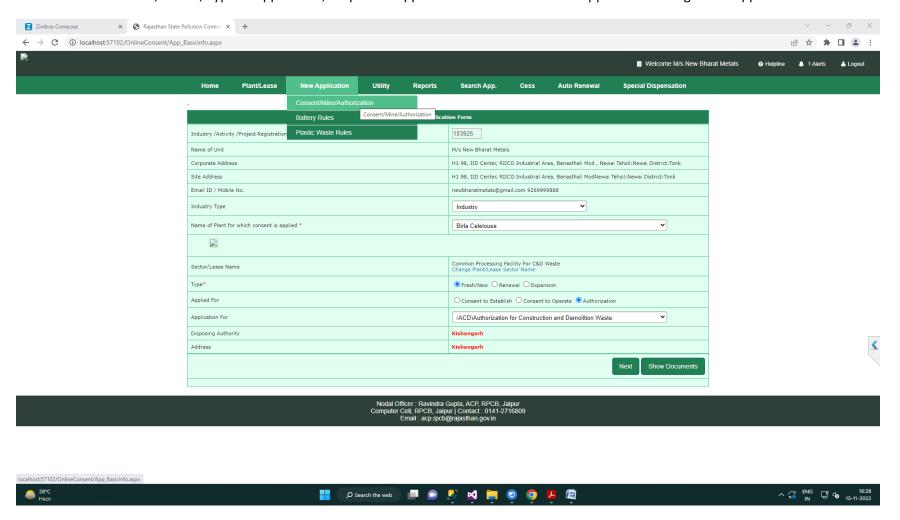
State Pollution Control Board

are constrained with the factor of Polyton (ALC, 1974) wention and Contra of Polyton (ALC, 1974)			
	Application Form		
	Industry /Activity /Project Registration No (Unit Id)*	131347	
	Name of Unit	RajniveshTest	
	Corporate Address	Test , Sambhar Tehsil: Amber District: JAIPUR	
	Site Address	Test IND.AREA BAIS GODOWN , Sambhar Tehsil:Amber District:JAIPUR	
	Email ID / Mobile No.	TEST@FMF.COM 9876543210	
	Industry Type	Industry	
	Name of Plant for which consent is applied *	Jaiour Industry Plant	
	<u> </u>		
	Sector/Lease Name	Automobile servicing & repairing (without washing) Change Plant/Lease Sector Name	
	Type*	● Fresh/New ○ Renewal ○ Expansion	
	Applied For	○ Consent to Establish ○ Consent to Operate ◎ Authorization	
	Application For*	(ACD)Authorization for Construction and Demolition Waste	
	Disposing Authority	Jaipur	
	Address	Opp. Road No 5, VKIA, Sikar Road, Jaipur	

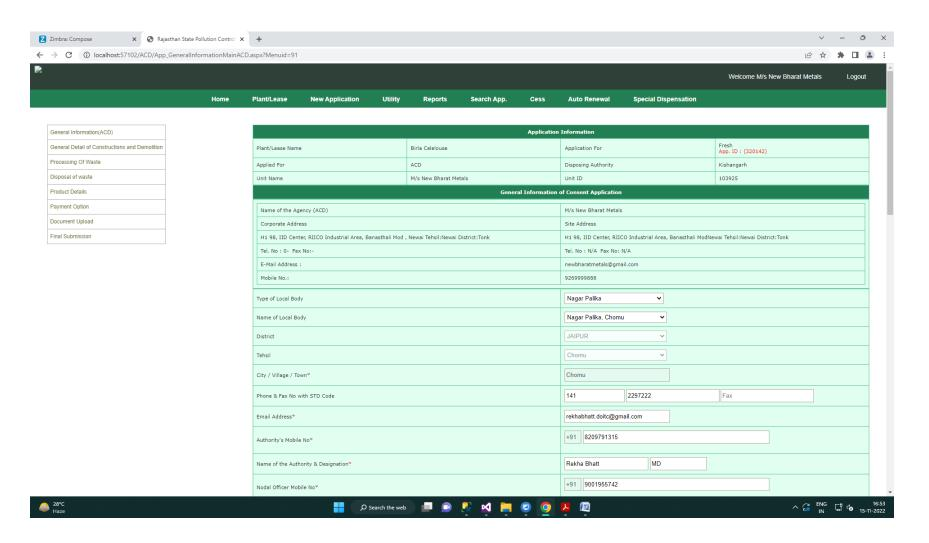
User may also apply for the services of RSPCB by directly login from https://sso.rajasthan.gov.in/ and after selecting "Rajasthan State Pollution Control Board" app from citizen apps of the SSO as following.



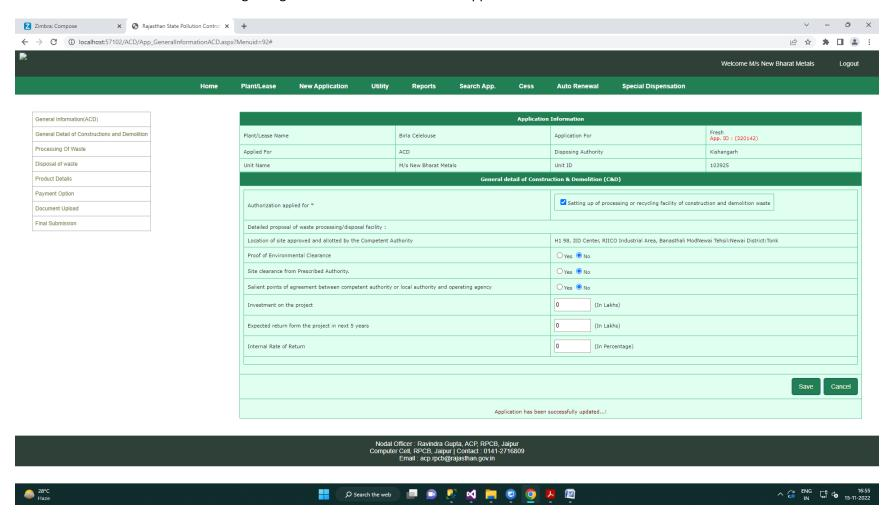
Select the Plant, Sector, Type of Application, Purpose of application etc. and create the application through New Application tab.



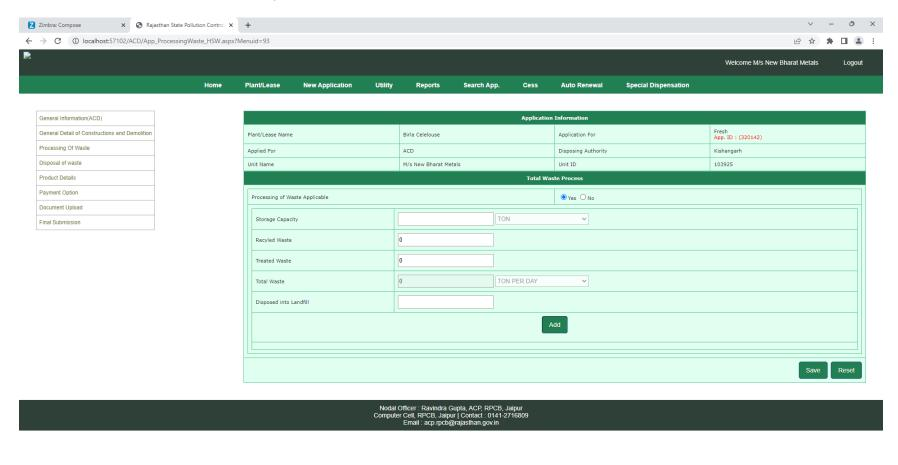
Save the application by filling the General information of application. After saving this tab application will be saved on portal and this may be edit by PP at any time before submission of application.



Fill the General Information regarding Construction and Demolition application.



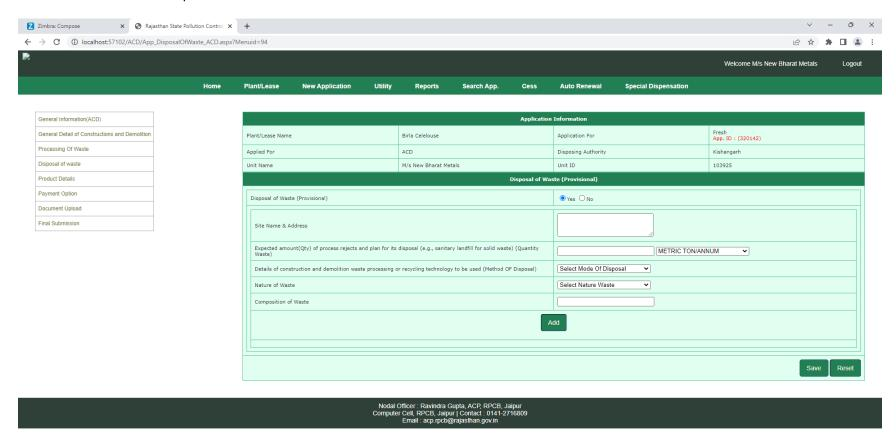
Fill the details of Total waste to be processed.



👭 🔎 Search the web 🔳 📵 🥦 💆 📋 😉 🧿 📙 🙋

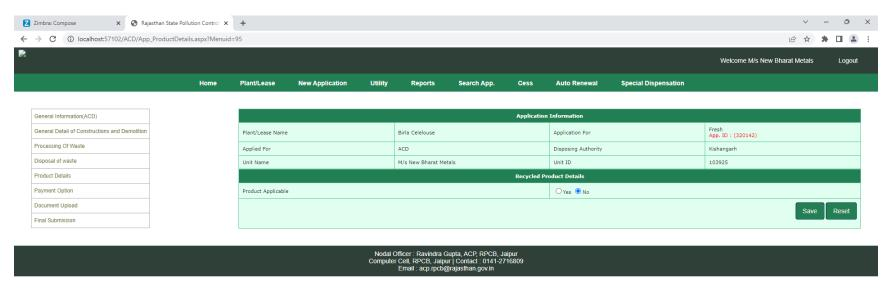
^ ☐ ENG ☐ 16:56 IN ☐ 15-11-2022

Fill the details of disposal of Waste.





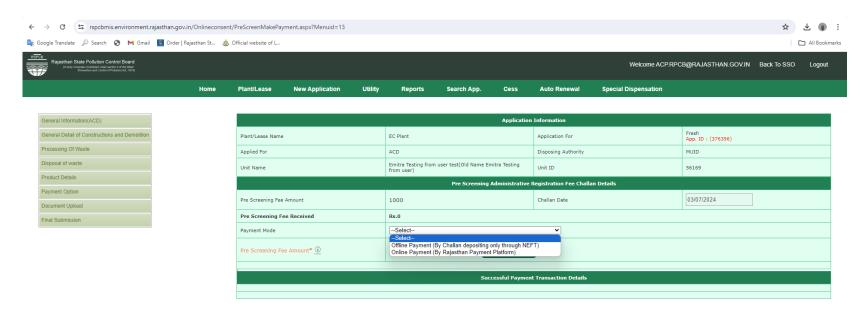
Fill the details of recycled product details.



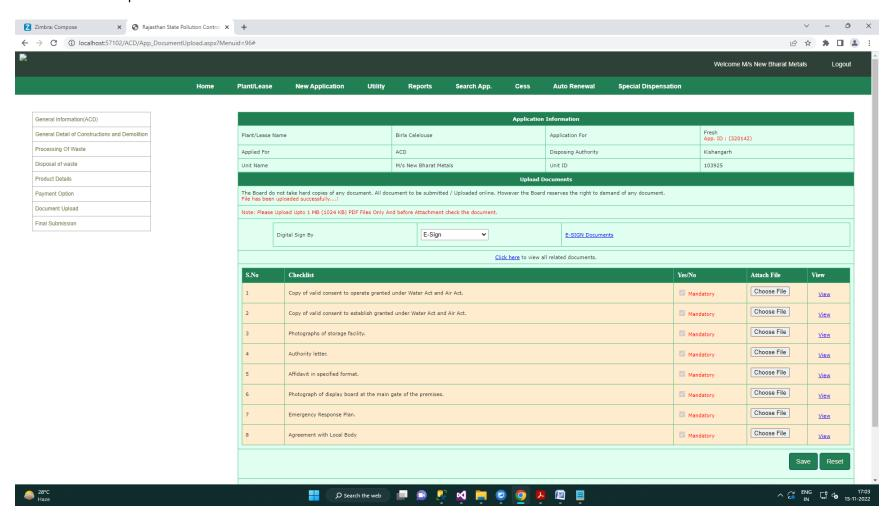


Payment of Fees. Two mode of payment are available-

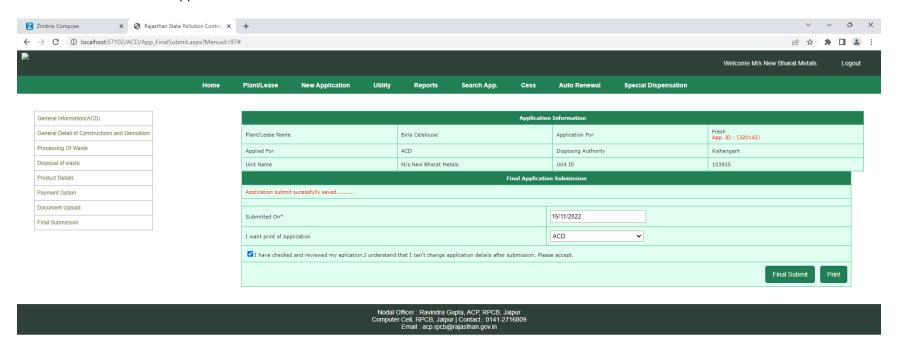
- a. On line payment (by Rajasthan Payment Platform). (Debit, Credit, Wallet, Netbanking are acceptable in this mode)
- b. Offline mode (By Challan depositing only through NEFT). Create the Challan and may be paid through bank. (payment is auto adjusted against the application via dynamic account no.)



Screen to upload the document.

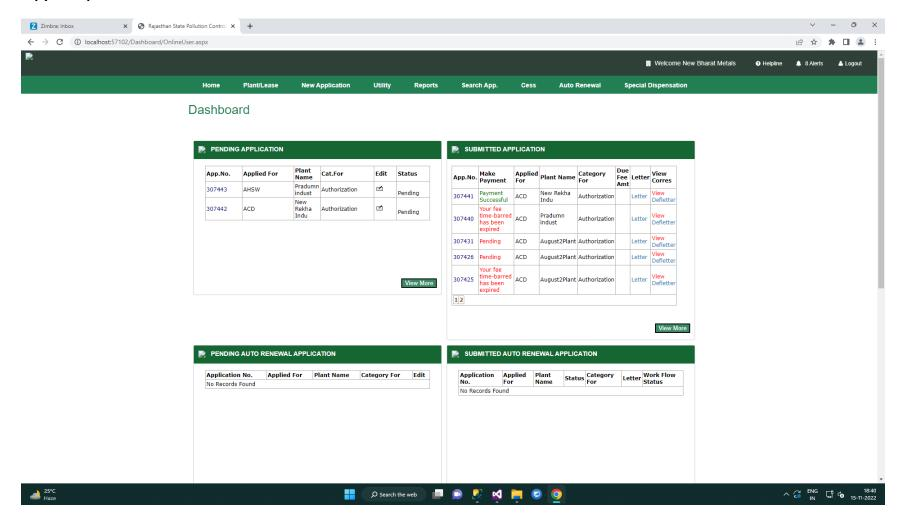


Submission of the application.



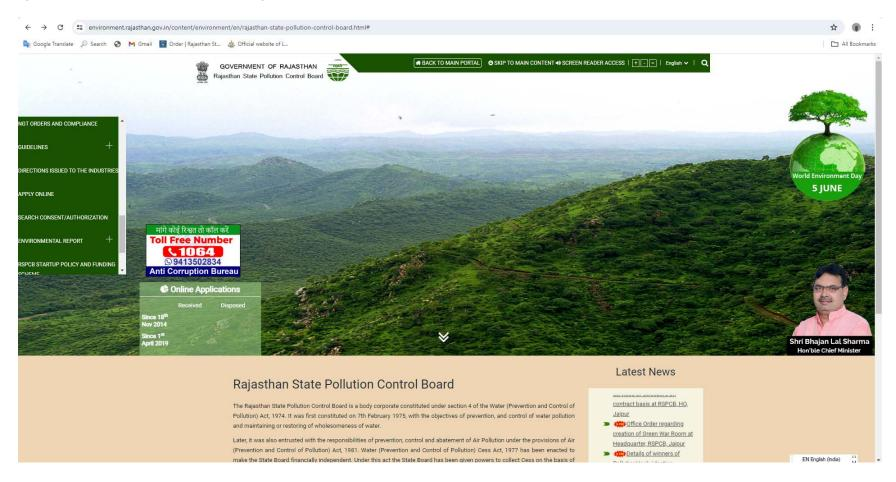


Tracking of the Application: On the Home screen of PP, PP can know the status of the application and can see the deficiency letter, consent/authorisation letter etc. On line. All the consent/authorisation letter are digitally signed, so no physical copy is required from the Board.

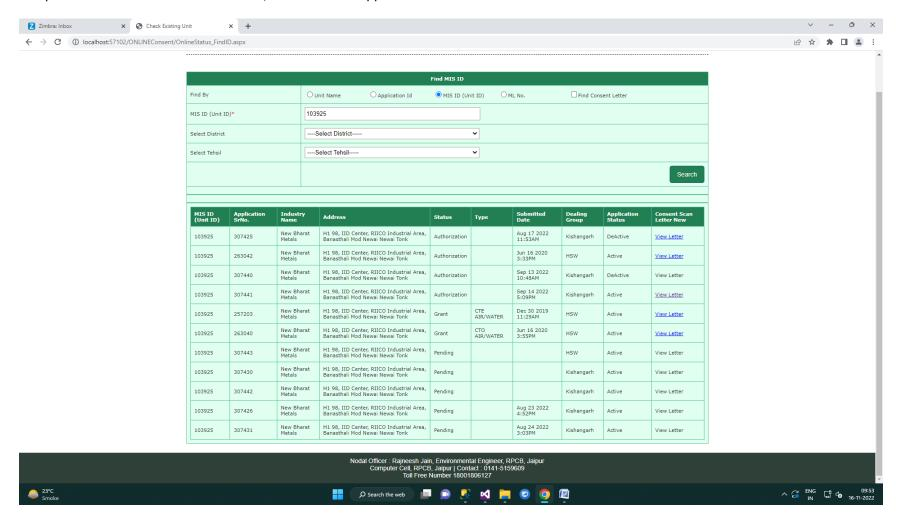


Third Party Verification

Open the RSPCB website and select the option 'Search consent/ Authorization'



Fill up the information related to Consent/ Authorization Application and click on the view Letter.



Letter will be open. Letters are digitally signed, so physical signs are not required and document will be fully authentic.

